

# STATE OF LABOR SERVICE & WORKERS COOPERATIVES IN THE PHILIPPINES

### Sources of Data

- 285 reporting cooperatives
- Source of data is the 2013 CAPR submitted to CDA in the year 2014



### Submitting Coops per Region

REGION	NUMBER	% Share
NCR	100	35.1
Region 1	4	1.4
Region 2	1	0.4
Region 3	19	6.7
Region 4	55	19.3
Region 5	7	2.5
Region 6	8	2.8

REGION	NUMBER	% Share
Region 7	10	3.5
Region 8	2	0.7
Region 9	1	0.4
Region 10	20	7.0
Region 11	43	15.1
Region 12	15	5.3
Total	285	100

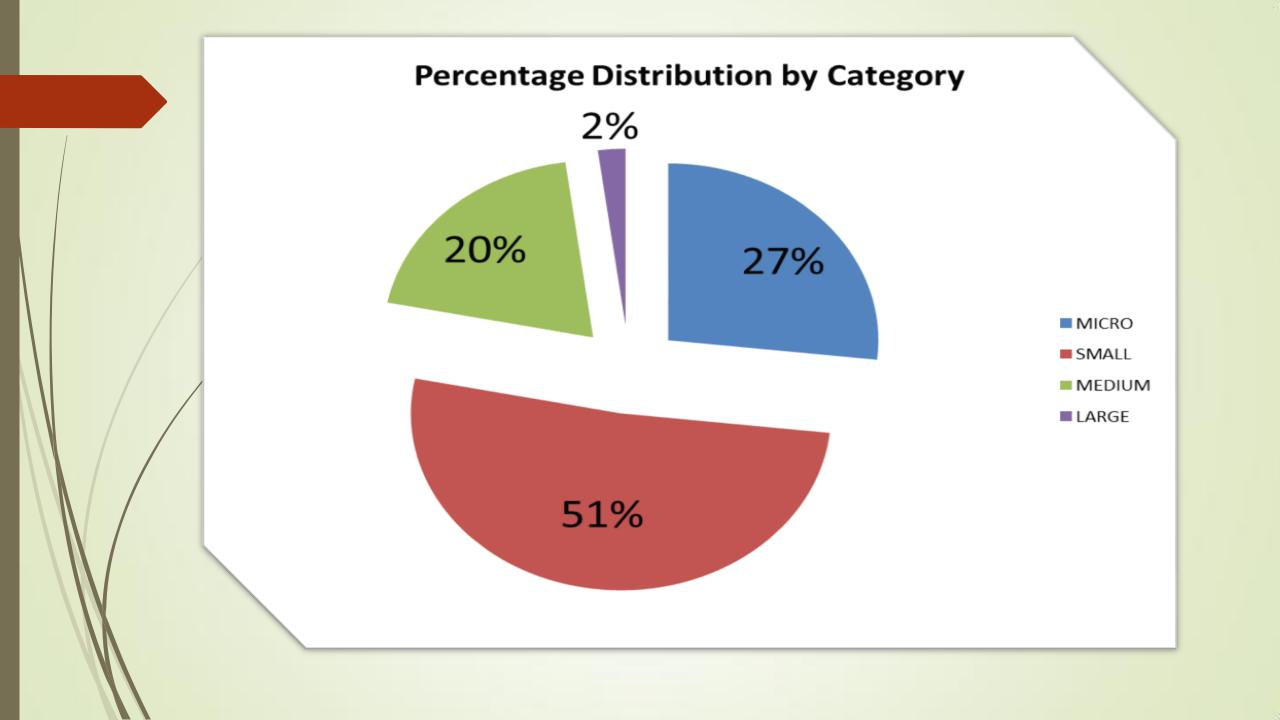
### **Total Assets**



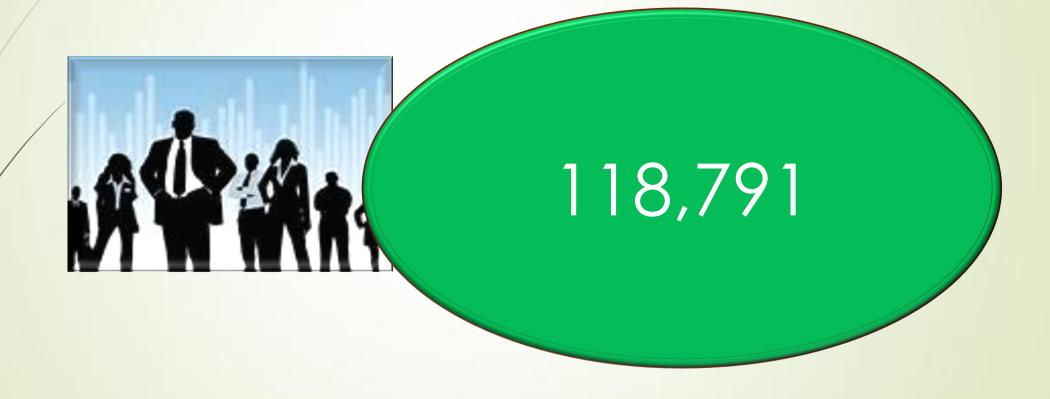
#### Number of Members



200,167 (63.08% are male, 36.92% are Female)



### Number of Employees



### Gross Revenue



### Gross Expenses



### Paid-up Capital



### Interest on Share Capital and Patronage Refund




### Total Liabilities



### Net Surplus



### Statutory Reserves



1.03 Billion

### VOLUME OF BUSINESS



### DIRECT TAXES CONTRIBUTION



### ACCUMULATED DEPOSITS



## END OF SLIDE PRESENTATION